Copy Semantics and Move Semantics in C++

CMSC 240

Many examples borrowed/modified from *C++ Crash Course* by Josh Lospinoso No Starch Press

Copy Semantics

- Copy semantics means "the meaning of copy"
 - The rules for making copies of objects
- What we want: After x is copied into y they are equivalent and independent
 - I.e., x==y (equivalence)
 - Modification to x does not cause modification to y (independence)

Object Passed by Value

```
#include <cstdio>
int add_one_to(int x) {
    x++;
    return x;
}
int main() {
    auto original = 1;
    auto result = add_one_to(original);
    printf("Original: %d; Result: %d", original, result);
    return 0;
}
```

When you pass by value, a copy of the actual parameter is made (though you didn't explicitly ask for one)!

Object Passed by Value

- For plain old data (POD) types, similar situation
 - Think of POD as a container of members (which may have varying types)
 - The parameter receives a *member-wise*

```
COpy struct Point {
    int x, y;
    };
Point make_transpose(Point p) {
    int tmp = p.x;
    p.x = p.y;
    p.y = tmp;
    return p;
    }
```

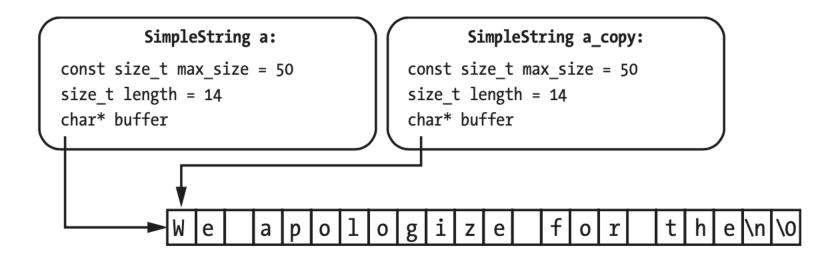
Bottom line

- For fundamental and plain old data types, copying is done member wise
 - It's just a bit by bit copy into another location
 - All good
- But for fully featured classes, this can be a problematic

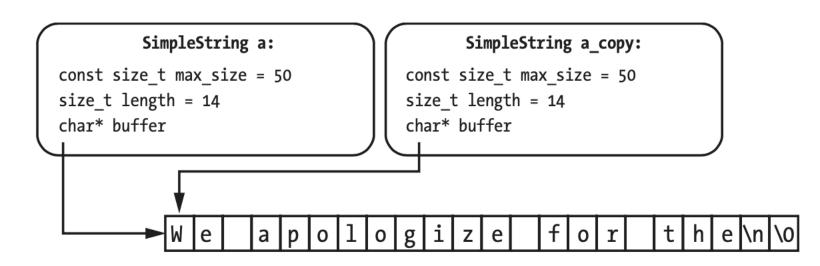
```
#include <cstdio>
#include <cstring>
#include <stdexcept>
struct SimpleString {
  SimpleString(size_t max_size)
      : max_size{ max_size }
      , length{} {
    if(max_size == 0) {
     throw std::runtime_error{ "Max size must be at least 1." };
    }
    buffer = new char[max_size];
   buffer[0] = 0;
  }
                                                    What happens
 ~SimpleString() {
   delete[] buffer;
                                                    if we perform
  }
  void print(const char* tag) const {
                                                    a member wise
   printf("%s: %s", tag, buffer);
  }
                                                    copy of a
  bool append line(const char* x) {
   const auto x_len = strlen(x);
                                                    SimpleString object?
    if(x_len + length + 2 > max_size)
     return false:
    strncpy(buffer + length, x, max_size - length);
    length += x len;
    buffer[length++] = '\n';
    buffer[length] = 0;
    return true;
  }
  private:
  size_t max_size;
  char* buffer;
  size_t length;
};
```

• This can be bad

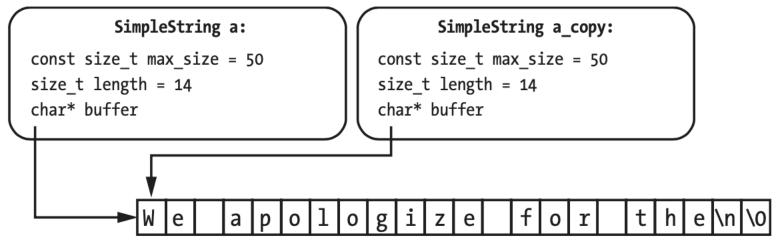
 Any operation performed on the buffer member of one object changes the other



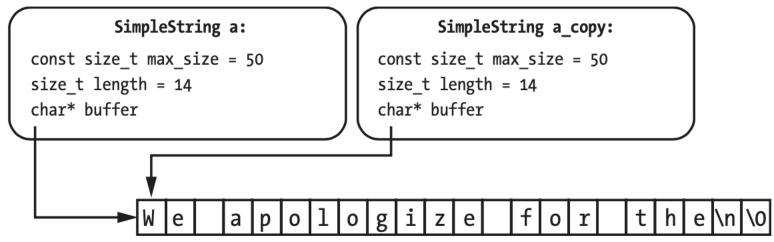
- This can be dangerous!
 - When one of the objects is destructed, buffer is deleted. If the remaining SimpleString tries to write its buffer, undefined behavior!



- This can be very dangerous!
 - When the remaining object is destructed, buffer will be freed again, a *double free*
 - Which in some circumstances can cause serious security vulnerabilities (it messes with data structures that hold free store info)

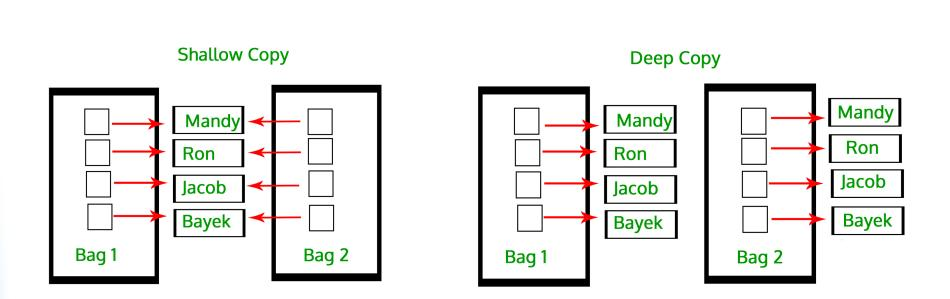


- This can be very dangerous!
 - When the remaining object is destructed, buffer will be freed again, a *double free*
 - See: https://sensepost.com/blog/2017/linuxheap-exploitation-intro-series-riding-freeon-the-heap-double-free-attacks/



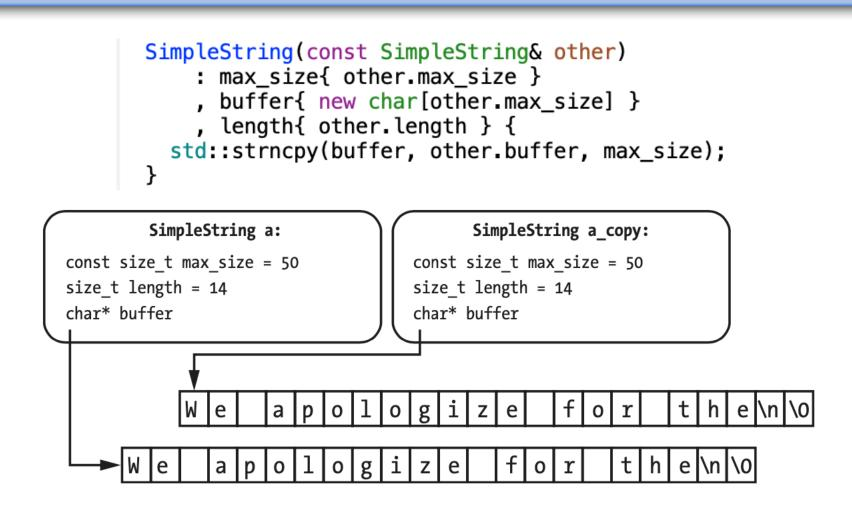
Copy Semantics are intended to avoid such situations

Shallow Copy vs Deep Copy



We want deep copies

Method 1: Copy Constructor



Copy Constructor

 Copy constructor is automatically invoked when passing a SimpleString opject into a method by value

```
void foo(SimpleString x) {
   x.append_line("This change is lost.");
}
int main() {
   SimpleString a{ 20 };
   foo(a); // Invokes copy constructor
   a.print("Still empty");
}
```

Copy Constructor

• Why is other passed by reference and not by value?

```
SimpleString(const SimpleString& other)
   : max_size{ other.max_size }
   , buffer{ new char[other.max_size] }
   , length{ other.length } {
   std::strncpy(buffer, other.buffer, max_size);
}
```

Copy Constructor

- Why is other passed by reference and not by value?
 - Because if it was passed by value, then when it was passed the copy constructor would automatically be called. But calling the copy constructor would require another copy, which would call the copy constructor...

SimpleString(const SimpleString& other)
 : max_size{ other.max_size }
 , buffer{ new char[other.max_size] }
 , length{ other.length } {
 std::strncpy(buffer, other.buffer, max_size);
}

Method 2: Copy Assignment

```
void dont_do_this() {
   SimpleString a{ 50 };
   a.append_line("We apologize for the");
   SimpleString b{ 50 };
   b.append_line("Last message");
   b = a;
}
```

• The problems

- Behavior is undefined because we have not defined a copy assignment operator
- More complicated than copy construction because b might already have a value
 - So you have to clean up b's resources before copying a

- Default behavior: Copy members from the source object to the destination object. Dangerous!
 - b's buffer gets rewritten without freeing the original, which was dynamically allocated
 - Now a and b own the same buffer
 - Issue with change to one changing the other
 - Double free (once again)

- Default behavior: Copy members from the source object to the destination object. Dangerous!
- So you must implement a copy assignment operator that rectifies these issues (i.e., clean handoff)

```
SimpleString& operator=(const SimpleString& other) {
    if(this == &other)
        return *this;
    const auto new_buffer = new char[other.max_size];
    delete[] buffer;
    buffer = new_buffer;
    length = other.length;
    max_size = other.max_size;
    std::strncpy(buffer, other.buffer, max_size);
    return *this;
}
```

Why does copy assignment return a reference to SimpleString?

```
SimpleString& operator=(const SimpleString& other) {
    if(this == &other)
        return *this;
    const auto new_buffer = new char[other.max_size];
    delete[] buffer;
    buffer = new_buffer;
    length = other.length;
    max_size = other.max_size;
    std::strncpy(buffer, other.buffer, max_size);
    return *this;
}
```

Why does copy assignment return a reference to SimpleString? Strictly speaking, one doesn't have to. But not doing so precludes assignment chaining (a = b = c;) [which associates from right]

Default Copy

- Often compiler will generate default copies for construction and assignment
 - Invoke copy construction or copy assignment on each member of the class
- Be extremely careful with this!
 - Default is likely to be wrong
 - Code your own copy constructor and copy assignment operators!

Default Copy

 To explicitly invoke default copy, use default keyword

```
struct Replicant {
Replicant(const Replicant&) = default;
Replicant& operator=(const Replicant&) = default;
    --snip--
};
```

Repress Generation

- Some objects should not be copied
 - E.g., the object manages a file
 - E.g., objects represents a mutual exclusion lock

```
struct Highlander {
   Highlander(const Highlander&) = delete;
   Highlander& operator=(const Highlander&) = delete;
   --snip--
};
```

Any attempt to copy results in compiler error int main() { Highlander a; Highlander b{ a }; // Bang! There can be only one.

Move Semantics

- Copying can be time consuming, especially if large amount of data involved
- It can be more efficient to just *transfer* ownership of resources from one object to another
- Making a copy and destroying the original works, but is often inefficient

Move Semantics

- Move semantics is move's corollary to copy semantics
- Requirements: After object y is moved into object x...
 - x is equivalent to the former value of y
 - y is in a special state called the *movedfrom* state
 - Can only do two things with objects in this state: reassign or destruct

Move Semantics

- This raises a fairly reasonable question: Why would anyone ever want to move an object into another object (without changing any of the data) then get rid of the first?
 - Why not just keep the original object and work with that?

- We often talk about how parameters are passed to functions, but rarely talk about how they are returned!
- So, how are they passed to functions?
 - Pass by value
 - Pass by pointer
 - Pass by reference

- So, how are they returned from functions?
 - The same three ways
- Data just travels in the other direction
- BUT with a big caveat: Local variables go out of scope and are destroyed when the function ends. We need to consider the effect of this!

Thanks: <u>https://www.learncpp.com/cpp-tutorial/</u> returning-values-by-value-reference-and-address/

• Return by value

2

3

5

{

```
int doubleValue(int x)
```

```
int value{ x * 2 };
    return value; // A copy of value will be returned
here
```

- } // value goes out of scope here
- Since a copy is passed to caller, no issue with variable going out of scope
- BUT requires a copy that can be expensive for large objects/structs

Return by pointer

```
int* doubleValue(int x)
```

3

4

```
int value{ x * 2 };
    return &value; // return value by address here
} // value destroyed here
```

- Pointer is returned to caller, BUT goes out of scope at function end!
- And accessing this memory via a pointer gives undefined behavior

• Return by pointer

23

```
int* allocateArray(int size)
{
    return new int[size];
}
```

- An easy fix: return the address of memory that has been dynamically allocated! It does not go out of scope at function end!
- But there is another problem. What?

```
int* allocateArray(int size)
      {
3
          return new int[size];
4
5
6
     }
     int main()
7
      Ł
8
9
          int *array{ allocateArray(25) };
          // do stuff with array
10
11
          delete[] array;
17
          return 0;
13
14
```

2

• But there is another problem. What? The caller has to deallocate the memory!

- But there is another problem. What?
 - The caller has to deallocate the memory!
- In general, allocating and deallocating memory in different functions can be problematic
- Manually allocating and deallocating memory can make it difficult to know who is responsible for deallocation
 - Or whether the resource needs to be deleted at all

- But there is another problem. What?
 - The caller has to deallocate the memory!
- This may not seem like a big deal.
 - But if you have complex large scale software that does a lot of this, keeping track of who deletes what can be a nightmare

- Return by reference
 - int& doubleValue(int x)

2

3

4

5

```
int value{ x * 2 };
    return value; // return a reference to value here
} // value is destroyed here
```

- This returns a reference to memory whose lifetime ends when the function ends
 - So this is a reference to garbage
 - Fortunately the compiler will usually catch this

Move Semantics

- So hopefully at this point you see why you might want to transfer the contents one object to another and then kill off the first
 - Of in some cases, know that the first is going to be killed automatically
- Again, you could make a copy. But that can be inefficient
 - Why copy a large array when you can instead transfer ownership of that memory?

Move Semantics

- Move semantics effectively allows *efficiently* returning by value
 - And thus avoiding the issues with pointers and references
- All STL collection classes (and many others) support move semantics
 - So you know that for collection classes (and classes that support move semantics) returning by value will be efficient

Move Semantics

- Move semantics is move's corollary to copy semantics
- Note moving is not just renaming: you're dealing with separate objects with separate storage and potentially different lifetimes
- As with copying, you must specify move constructor and move assignment operator

Example (Pedagogical)

• Consider:

```
struct SimpleStringOwner {
  SimpleStringOwner(const char* x)
      : string{ 10 } {
    if(!string.append_line(x)) {
      throw std::runtime_error{ "Not enough memory!" };
    string.print("Constructed");
  }
 ~SimpleStringOwner() {
    string.print("About to destroy");
  }
  private:
 SimpleString string;
};
```

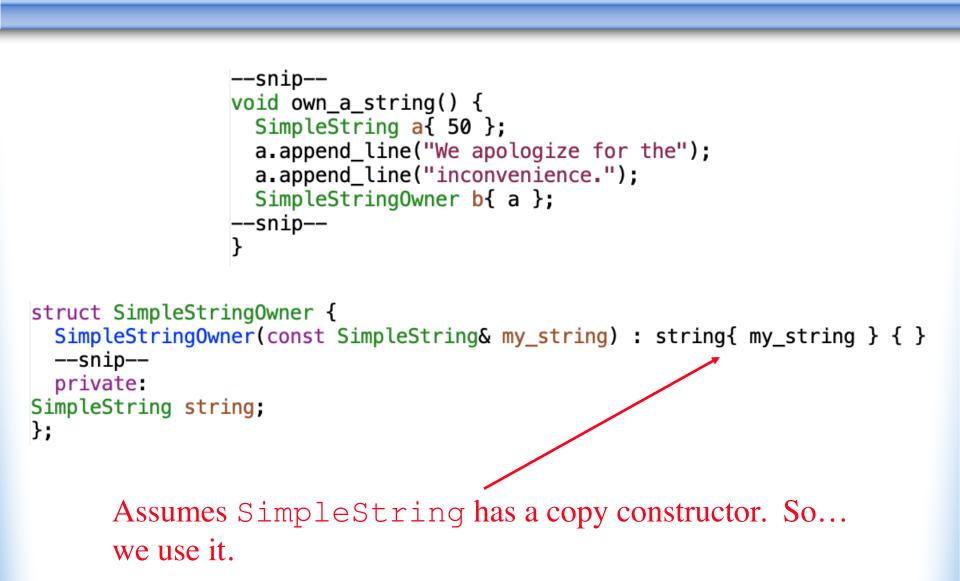
Example

 Suppose you want to move a SimpleString into a SimpleStringOwner as follows:

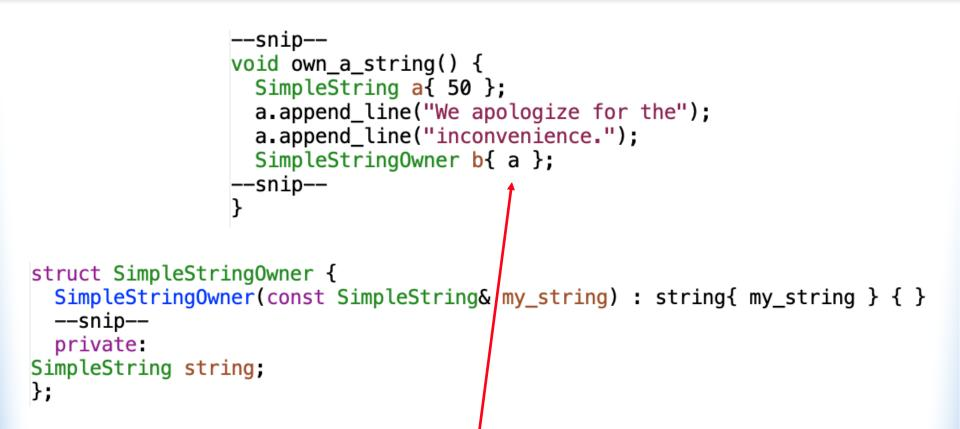
```
--snip--
void own_a_string() {
   SimpleString a{ 50 };
   a.append_line("We apologize for the");
   a.append_line("inconvenience.");
   SimpleStringOwner b{ a };
--snip--
}
```

Assumes SimpleString has a copy constructor. So...

Example



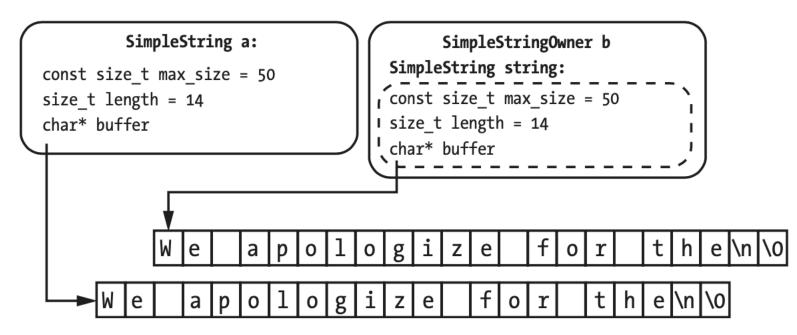
Example



Hidden waste: Caller never uses the pointed to object again after constructing string (in this example, a is never used again)

Why Move?

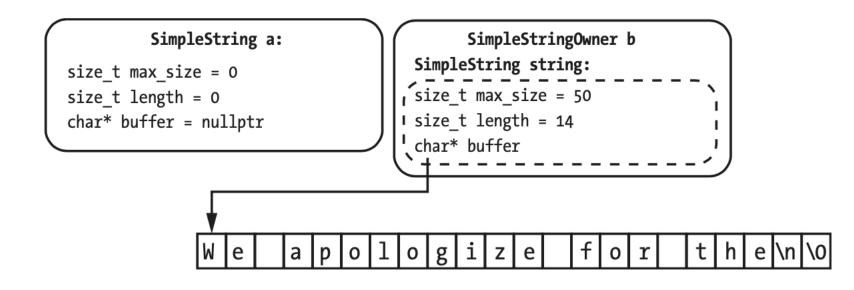
Hidden waste: Caller never uses the pointed to object again after constructing string



Better to move the "guts" of SimpleString a into the string field of SimpleStringOwner b

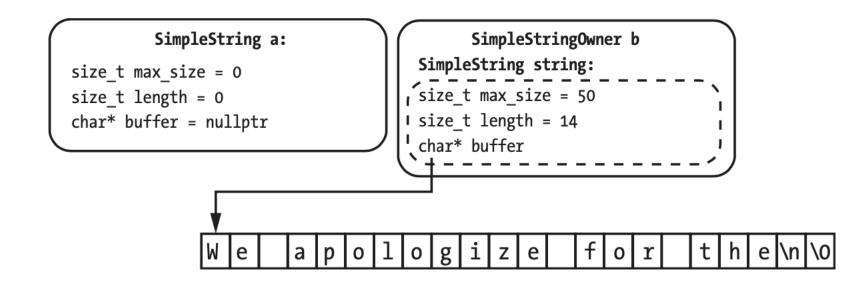
Why Move?

What you want: SimpleStringOwner b steals the guts of SimpleString a and then sets a into a destructible state



Why Move?

What you want: SimpleStringOwner b steals the guts of SimpleString a and then sets a into a destructible state



After the move, the SimpleString of b is equivalent to the former state of a, and a is destructible

A Caveat

- Moving can be dangerous: If you accidentally use a moved-from object, you've got a problem
 - No guarantee that class invariants are satisfied in a moved-from object
- However, compiler has built-in safeguards: lvalues and rvalues

Value Categories

- Every expression has a *type* and *value* category
 - Value category describes what kind of operations are valid for the expression
- Value categories in C++ can be complicated
 - We'll just take a relatively simplistic view:
 - Ivalue: any value that has a name
 - rvalue: anything that isn't an lvalue

Value Categories

• Example:

- rvalue, lvalue arose from which side of
 = operator each originally appeared
 - Ex: int x = 50 (x is lvalue, 50 is rvalue)
 - Not totally accurate: can have an lvalue on right side of =
 - E.g., in copy assignment

- Up to this point, all references we've used have been lvalue references
 Denoted with single &
- You can take a parameter by rvalue reference using & &

- Scott Meyer:
- rvalues indicate objects eligible for move operations
- In concept:
 - rvalues correspond to temporary objects returned from functions
 - Ivalues correspond to objects you can refer to by name or following a pointer or Ivalue reference

- More Scott Meyer:
- Conceptually: Can you (in your program) take the address of an expression
 - If yes, it's probably an Ivalue
 - If not, usually an rvalue

- Compiler is very good at determining whether an object is an lvalue or an rvalue
 - You can use function overloading and compiler will call the correct function based on what arguments are provided on function invocation

```
#include <cstdio>
void ref_type(int& x) {
  printf("lvalue reference %d\n", x);
}
void ref_type(int&& x) {
  printf("rvalue reference %d\n", x);
}
int main() {
  auto x = 1;
  ref_type(x);
  ref_type(2);
  ref_type(x + 2);
}
     lvalue reference 1
     rvalue reference 2
     rvalue reference 3
```

Output:

```
#include <cstdio>
void ref_type(int& x) {
    printf("lvalue reference %d\n", x);
}
void ref_type(int&& x) {
    printf("rvalue reference %d\n", x);
}
int main() {
    auto x = 1;
    ref_type(x);
    ref_type(2);
    ref_type(x + 2);
}
```

The details of lvalues and rvalues can be tricky and subtle. Question: what is x? (rvalue or lvalue?)

```
#include <cstdio>
void ref_type(int& x) {
    printf("lvalue reference %d\n", x);
}
void ref_type(int&& x) {
    printf("rvalue reference %d\n", x);
}
int main() {
    auto x = 1;
    ref_type(x);
    ref_type(2);
    ref_type(x + 2);
}
```

lvalues and rvalues can be tricky and subtle. Solution: \times has a name, so an lvalue (it is a variable of type rvalue reference)

std::move

- Cast an lvalue reference to an rvalue reference using std::move in the <utility> header
- Note you never actually move anything. You're only casting
 - Probably should have been called std::rvalue
 - In fact, there is not a single byte of code associated with std::move! (It simply informs the compiler.)

std::move

```
#include <cstdio>
#include <utility>
void ref_type(int &x) {
 printf("lvalue reference %d\n", x);
void ref_type(int &&x) {
 printf("rvalue reference %d\n", x);
int main() {
  auto x = 1;
  ref_type(std::move(x));
  ref_type(2);
  ref_type(x + 2);
     rvalue reference 1
     rvalue reference 2
```

rvalue reference 3

Output:

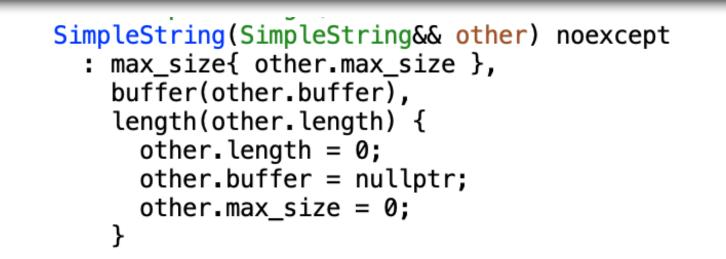
std::move

- Warning: Be careful when using std::move
 - You've removed the built-in safeguards that prevent you from interaction with a moved-from object
 - Remember: only can reassign it or destroy it
- Rules:
 - If you have lvalue, moving is suppressed
 - If you have rvalue, moving enabled

 Like copy construction, but takes an rvalue reference instead of lvalue ref

```
SimpleString(SimpleString&& other) noexcept
```

- : max_size{ other.max_size }, buffer(other.buffer), length(other.length) { other.length = 0; other.buffer = nullptr; other.max_size = 0; }
- other is an rvalue reference so you can "cannibalize" it



- Copy all fields of other into this, zero out all fields of other
 - This is important: puts other in a movedfrom state
 - What happens if not done, and other is destructed?

- Executing move constructor is (usually, but not always) much less expensive than copy constructor
 - In some cases it can even be more expensive

- Move constructor is designed to not throw exception so you should always mark it noexcept
 - Compiler cannot use exception throwing move constructors and will use copy constructor instead
- Why? If an exception is thrown during the move, then data being processed can be lost
 - Not an issue with copy, as original is unchanged

- Analogous to copy assignment via operator=
- Move assignment operator takes rvalue reference instead of const lvalue reference
 - And as with move constructor, designate it noexcept

```
SimpleString& operator=(SimpleString&& other) noexcept {
  if(this == &other) {
    return *this;
 delete[] buffer;
  buffer = other.buffer;
  length = other.length;
  max_size = other.max_size;
  other.buffer = nullptr;
  other.length = 0;
  other.max_size = 0;
  return *this;
```

• We can use this now for the SimpleString constructor of SimpleStringOwner

```
struct SimpleStringOwner {
 SimpleStringOwner(const char* x)
      : string{ 10 } {
    if(!string.append_line(x)) {
      throw std::runtime_error{ "Not enough memory!" };
    }
    string.print("Constructed");
  }
 SimpleStringOwner(SimpleString&& x) : string{ std::move(x)} { }
 ~SimpleStringOwner() {
    string.print("About to destroy");
  }
  private:
 SimpleString string;
};
```

- x is an lvalue, so you must use std::move to cast it to rvalue.
 - Might seem strange, since x is an rvalue reference when passed (note rvalue/lvalue and lvalue reference and rvalue reference are not same things)
 - But consider what happens if moved from x then tried to use it in the constructor

SimpleStringOwner(SimpleString&& x) : string{ std::move(x)} { }

```
int main() {
  SimpleString a{ 50 };
  a.append_line("We apologise for the");
  SimpleString b{ 50 };
  b.append_line("Last message");
  a.print("a");
  b.print("b");
  b = std::move(a);
  // a is "moved-from" rvalue in order to use move
  b.print("b");
  assignment
}
```

Output:

a: We apologise for theb: Last messageb: We apologise for the

- Five methods govern move and copy behavior:
 - The destructor
 - The copy constructor
 - The move constructor
 - The copy assignment operator
 - The move assignment operator
- Compiler can generate default implementations in some cases

- Compiler can generate default implementations on some cases
 - But it varies among implementations and is complicated
- *Rule-of-five*: There are five methods to implement. Implement them all to avoid headaches down the road

 If you define nothing, compiler generates defaults for all five

This is the so called *rule-of-zero*

 If you define any of destructor/copy constructor/ or copy assignment operator, you get all three

Generally dangerous

 If you define only move semantics, compiler will only generate destructor

Bottom line: define all five!